How to Thrive: Population Health Strategies to Improve Community Health And Wellness



DENNIS SHELBY, CHIEF EXECUTIVE OFFICER, WILSON MEDICAL CENTER **DOUG SPEAR**, EXECUTIVE DIRECTOR, SHAWNEE MISSION HEALTH



THREE W'S

Welcome Who Where

DENNIS SHELBY, CHIEF EXECUTIVE OFFICER, WILSON MEDICAL CENTER **DOUG SPEAR**, EXECUTIVE DIRECTOR, SHAWNEE MISSION HEALTH

WILSON MEDICAL CENTER

- County, Critical Access Hospital (CAH)
- Located in Neodesha, Kansas population 2,400
- Health System consisting of 3 Rural Health Clinics
- Serves Southeast Kansas



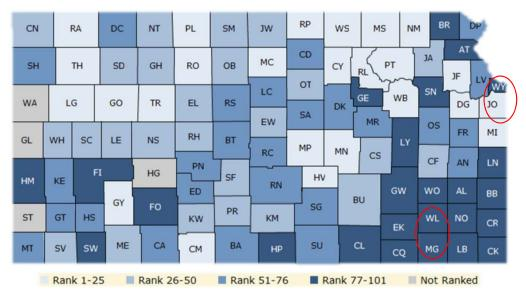


SHAWNEE MISSION HEALTH

- Three campus health system in suburban Kansas City
- Flagship hospital is Shawnee Mission Medical Center
- Faith-based, not-for-profit part of Adventist Health System



KANSAS COUNTY HEALTH RANKINGS



County	2013	2014	2015	2016	2017
Johnson	1	1	2	1	1
Wyandotte	99	96	94	101	102
Wilson	85	84	91	97	96
Montgomery	96	91	88	88	98

INTRO TO POPULATION HEALTH

- Risk-based contracts
- Clinically Integrated Networks
- Medical Home
- Disease management
- Preventing disease for high-risk individuals
- Community health and lifestyle programs

- Access issues
- Ties to CHNA
- Employer health
- ED utilization efforts
- Children and youth education
- Many more!

SIX APPROACHES TO POPULATION HEALTH

- Wilson Medical Center
 - 1. Community Health Needs Assessment (CHNA)
 - 2. Healthy Hospital Initiative
 - 3. Community Wellness
- Shawnee Mission Health
 - 1. Community Health Needs Assessment (CHNA)
 - 2. CREATION Health
 - 3. Living in Vitality

WMC COMMUNITY HEALTH NEEDS ASSESSMENT (CHNA)





FOR SALE ALLOW THE ALL ALL ALL ALL ALL ALL ALL ALL ALL AL	soount dataoen	To see	ns that can	6
(820) 510	101.0	8	PEUKS	100545 \$63,802
DEMOGRAPHICS	541.		\$60,324	2,907,289
emoon binder		723	231,485	24.69%
in many lation of Courty (at the		46%	82.35%	66.76%
Population of County lunder 18)		7.24%	11.98%	18.22%
White		4,48%	1.02%	6.57%
Hispanio		1.29%	2.96%	6.06%
Adrican American		6.32%	1.06%	0.76%
Two or more races American Indian or Alackan Nar Asian, Native Howakan S www.Pacific Islander	0.4	1.29%	0.63	2.84%

A tion

COMMUNITY HEALTH NEEDS ASSESSMENT

- 2013 County Assessment Joint effort County Hospital, County Health Department, and Community Hospital
- A. Partnered with a consultant
- B. Used Community Health Data
- C. Community Town Hall Meetings
- D. Community Survey
- 2018 County Assessment in process

COMMUNITY HEALTH NEEDS ASSESSMENT

- Identified Priorities
- 1. Promote health, wellness, and chronic disease prevention
- 2. Improve communication and collaboration between health care providers, and community
- 3. Sustain, expand, and improve public transportation
- 4. Assess needs and foster solutions relating to housing

WILSON HEALTHY HOSPITAL INITIATIVE



WMC HEALTHY HOSPITAL INITIATIVE

- Signed Kansas Healthy Hospital Pledge
- Created a Wellness Committee
- Formal Dietary, Beverage and Catering Policy implemented
- Free Gym Membership to Employees Discounted Rate to Family Members
- Healthy Kansas Hospitals Centers of Excellence Award



COMMUNITY WELLNESS



COMMUNITY WELLNESS INITIATIVE

- Hired a Manager of Community Health & Wellness
- Made Fitness Center 24/7
- Exercise Classes- Restorative Yoga
- Lunch-n-Learn Series
- After School Program



COMMUNITY WELLNESS INITIATIVE



- Walk with the Doc
- Community Policy Changes-Tobacco Free Recreation Areas

COMMUNITY WELLNESS INITIATIVE

- Chronic Disease Management
- Access to Care- Telemedicine
- Specialty Clinics
- Cancer Infusion Therapy Center

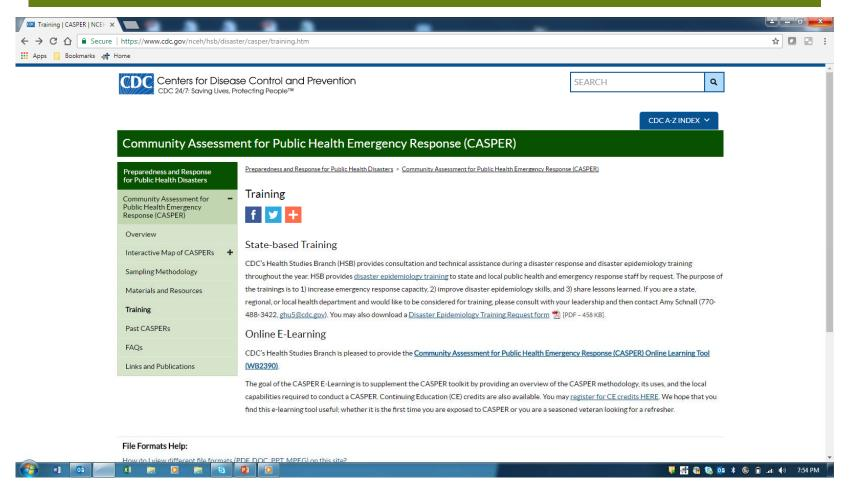


DETERMINING COMMUNITY HEALTH

COMMUNITY HEALTH NEEDS ASSESSMENT

- 2012 Survey
 - Used widely available community health data
 - Received input through a community town hall
- 2015 Survey
 - Used widely available community health data
 - Partnered with two area health departments
 - Door to door survey using CASPER methodology

CASPER METHODOLOGY



COMMUNITY HEALTH PLAN STRATEGIES


- Mental health
 - Reduce opioid overdoses and deaths
 - Reduce suicide deaths
- Access to care
 - Collaborate with partners for access to health insurance
 - Support clinics for the underserved
 - Decrease the number of unnecessary ED visits

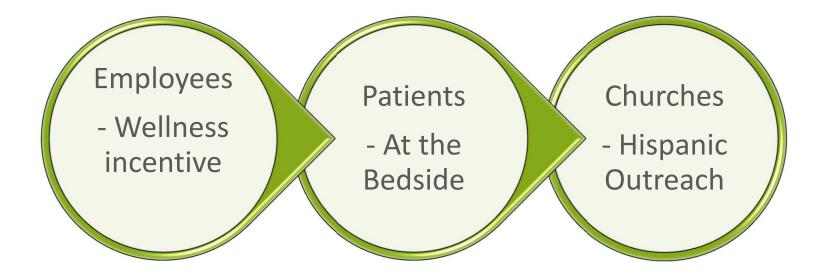
COMMUNITY HEALTH PLAN STRATEGIES

- Chronic disease risk reduction
 - Access to healthy food
- Poor pregnancy outcomes in Wyandotte County
 - Increase knowledge of prenatal care
 - Increase knowledge of providing a safe home environment

TAKING WELLNESS TO THE COMMUNITY








RESULTS

- Taught CREATION Health to leaders in 45 churches
- Directly reached more than 7,500 people
- A family transformed

LIVING IN VITALITY



MULTIFACETED WOMEN'S HEALTH PROGRAM





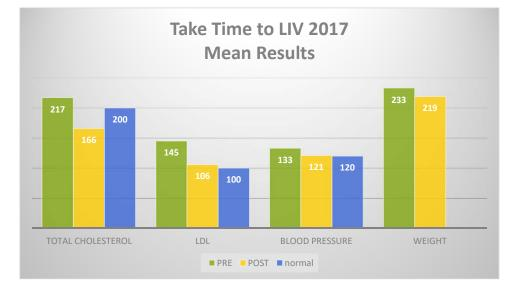
TAKE TIME TO LIV

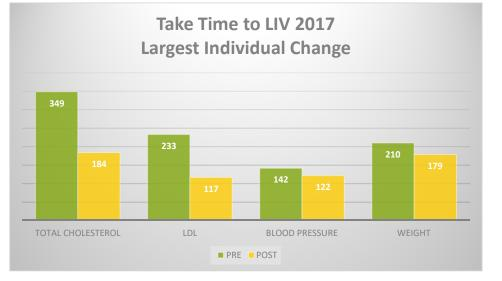
- Seven-month program designed to reduce cardiovascular disease
- Participants take part in the following activities:
 - Comprehensive biometrics at the beginning, middle and end of the program
 - One-on-one monthly consultation with a personal wellness coach
 - Seven-month fitness membership with six personal training session
 - Monthly dietitian counseling, a grocery store tour and cooking class
 - Multiple educational sessions on topics such as nutrition, stress, healthy relationships, exercise, heart health and more
 - Wellness tool kit





LIVING IN VITALITY RESULTS





KEY TAKEAWAYS

KEY TAKEAWAYS

WILSON MEDICAL CENTER

- Accurate Assessment (CHNA)
- Develop Work Group Meetings-Monthly
- Be Role Model
- Focus on Key Issues
 / Implement

SHAWNEE MISSION HEALTH

- Connect with your community
- Create programming people actually want
- It's okay to start small

KEY TAKEAWAYS

Need to Address Social Determinants to Change the Health of Our Community

QUESTIONS?